

JSPC10150ACT

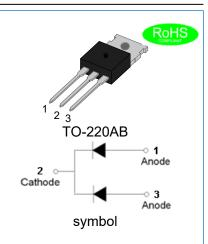
10A Schottky Barrier Rectifier

DESCRIPTION

- Plastic package has underwriters laboratories flammability classification 94V-0
- $\diamond\,$ Lead free in compliance with EU RoHS 2011/65/EU directive
- ♦ Low forward voltage drop
- \diamond Low power losses, high efficiency operation
- \diamond High current capability and surge capability

MECHANICAL DATA

- ♦ Case: TO-220AB molded plastic
- ♦ Terminals: Solder plated, solderable per J-STD-002



ABSOLUTE MAXIMUM RATING (Rating at 25°C ambient temperature unless otherwise specified.)

Parameter	Symbol	JSPC10150ACT	Unit
Maximum repetitive peak reverse voltage	V _{RRM}	150	V
Maximum RMS voltage	VRMS	105	V
Maximum DC blocking voltage		150	V
Maximum average forward current	IF(AV)	10	А
Peak forward surge current: 8.3ms single half sine-wave superimposed on rated load	IFSM	100	А
Operating junction temperature range	Tj	-55 to +150	°C
Storage temperature range	T _{stg}	-55 to +150	°C

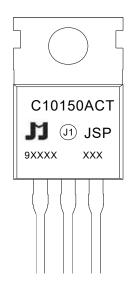
ELECTRICAL CHARACTERISTICS (Rating at 25°C ambient temperature unless otherwise specified.)

Parameter	Symbol	Min	Тур	Max	Unit	
Forward voltage	I⊧=5A	VF			0.90	V
Reverse current at rated DC	T _A =25℃	IR			0.1	mA
blocking voltage	T _A =100℃				20	
Junction capacitance	V _R =4.0V, f=1MHz	CJ		112		pF

THERMAL RESISTANCES

Symbol	Parameter	JSPC10150ACT	Unit
Rth(j-c)	Thermal resistance from junction to case	2.5	°C/W

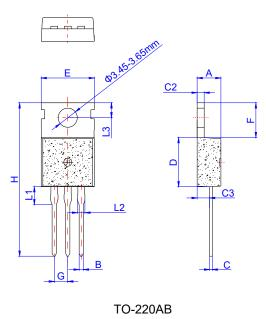
Rev.2.3



JS	Schottky Barrier Rectifier			
Р	Planar technology			
С	Package: TO-220AB			
10	I _{F(AV)} =10A			
150	V _{RRM} :150V			
А	Version			
СТ	Common cathode			

9	Year code(8:2018,9:2019,)				
XX	Week code				
XX	Chip code				
XXX	Package lot number				

PACKAGE MECHANICAL DATA



	Dimensions					
Ref.	Millimeters		Inches			
	Min.	Тур.	Max.	Min.	Тур.	Max.
Α	4.40		4.60	0.173		0.181
В	0.70		0.90	0.028		0.035
С	0.45		0.60	0.018		0.024
C2	1.23		1.32	0.048		0.052
C3	2.20		2.60	0.087		0.102
D	8.90		9.90	0.350		0.390
E	9.90		10.3	0.390		0.406
F	6.30		6.90	0.248		0.272
G		2.54			0.1	
н	28.0		29.8	1.102		1.173
L1		3.39			0.133	
L2	1.14		1.70	0.045		0.067
L3	2.65		2.95	0.104		0.116
Φ		3.6			0.142	

PACKAGE INFORMATION-TO-220AB

OUTLINE UNIT WEIGHT		TUBE	PER CARTON	
(g/PCS) typ.		(PCS)	(PCS)	
TUBE	2.08	50	5,000	

JieJie products are not designed for, and shall not be used for, any purpose (including, without limitation, automotive, military, aerospace, medical, life-saving, life-sustaining or nuclear facility applications, devices intended for surgical implant into the body, or any other application in which the failure or lack of desired operation of the product may result in personal injury, death, or property damage) other than those expressly set forth in applicable JieJie product documentation. Warranties granted by JieJie shall be deemed void for products used for any purpose not expressly set forth in applicable JieJie documentation. JieJie shall not be liable for any claims or damages arising out of products used in applications not expressly intended by JieJie as set forth in applicable JieJie documentation. The sale and use of JieJie products is subject to JieJie terms and conditions of sale, unless otherwise agreed by JieJie.

Information furnished in this document is believed to be accurate and reliable. However, Jiangsu JieJie Microelectronics Co.,Ltd assumes no responsibility for the consequences of use without consideration for such information nor use beyond it.

Information mentioned in this document is subject to change without notice, apart from that when an agreement is signed, Jiangsu JieJie complies with the agreement.

Products and information provided in this document have no infringement of patents. Jiangsu JieJie assumes no responsibility for any infringement of other rights of third parties which may result from the use of such products and information.

This document is the 2.3rd version which is made in 27-Apr.-2022. This document supersedes and replaces all information previously supplied.

Jis a registered trademark of Jiangsu JieJie Microelectronics Co.,Ltd.

Copyright ©2022 Jiangsu JieJie Microelectronics Co.,Ltd. Printed All rights reserved.